International Journal of Advanced Research in Computer and Communication Engineering



SITES

Smart And Innovative Technologies In Engineering And Sciences



Gyan Ganga College of Technology Vol. 5, Special Issue 3, November 2016

# High-Speed Optical Transmission with Coherent **Detection Based on DSPs**

Sunita Shukla<sup>1</sup>, Akanksha Dixit<sup>2</sup>

M.Tech Student, Dept Electronics and Communication, Gyan Ganga College of Technology, RGPV, Jabalpur, India<sup>1</sup>

Asst. Professor, Dept of Electronics and Communication, Gyan Ganga College of Technology, RGPV, Jabalpur, India<sup>2</sup>

Abstract: The recently reported the high spectral efficiency and high-baud-rate signal transmission are all based on digital signal processing (DSP). DSP simplifies the reception of advance modulation format and also enable the major electrical and optical impairments to be processed and compensated in the digital domain, at the receiver or transmitter side. In this paper we summarize the research progress on high speed signal detection.

Keywords: DSP, FDM, Coherent system, SDM, Optical communication, Advanced DSP.

### I. INTRODUCTION

The rapidly increasing data traffic nowadays has aroused (LG) beam carrying orbital angular momentum (OAM) urgent demands for higher spectral efficiency (SE), higher modes, are also considered as promising solution to speed and higher capacity in optical communication improve the capacity and SE further. systems. To further improve the transmission speed and system capacity, researcher has proposed approaches concerning multi-level modulation formats and various multiplexing technique, including frequency-division multiplexing (FDM), Time- division multiplexing (TDM), polarization- division multiplexing (PDM) and Spatialdivision-multiplexing (SDM). Recently 100G based on coherent detection is being widely deployed. 400G or 1T per channel on a single optical carrier is an attractive solution in future network, since it reduce the complexity and cost of transmitter and receiver, pushing the boundaries of opto-electronic devices and modules. Two viable option for high baud rate signal generation are always considered, one is based on FDM and the other on TDM. To generate the high -baud-rate signals, a multiple spectral slices synthesis multiplexing technique is also recently proposed based on transmitter side digital signal processing (DSP).TDM is another effective method for high- baud-rate signal generation, it can be divided into two major categories, Electrical-TDM (ETDM) and alloptical TDM(all-OTDM). Single-Wavelength all-ETDM 107-GBaud and 110-GBaud signals are successfully generated and transmitted as the highest ETDM baud rates.

DSP Based coherent optical system has become one of the technology for future high SE and high speed transmission. on the other hand, multiplexing techniques including wavelength division multiplexing (WDM), Fig.2Shows the experimental setup of the 20-channel, PDM, TDM, and Spatial division multiplexing (SDM) 100GHz-grid, 440-Gb/s single-carrier super Nyquist methods, such as Mode Division Multiplexing (MDM), filtering 9-QAM-like signal generation and transmission Multi -core fiber multiplexing and Laguerre-Gaussian

### **II. HIGH SPEED SIGNAL GENERATION AND** DETECTION

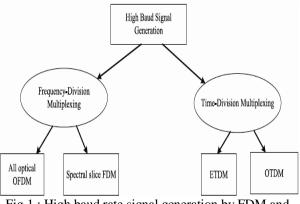


Fig.1 : High baud rate signal generation by FDM and TDM methods reported in previous work

Figure 1 shows two option one is based on TDM and other is based on FDM. The FDM method includes the recently reported all -optical OFDM and multiple spectral slices synthesis multiplexing technique.TDM is another effective method for high- baud -rate signal generation based on the ETDM or all OTDM. In this sect-ion, we will present the most active research topics, and it is a promising recent progress on high-baud-rate signal generation based on ETDM and OTDM methods.

based on a 110-GBaud PDM-QPSK.

#### International Journal of Advanced Research in Computer and Communication Engineering



#### SITES

Smart And Innovative Technologies In Engineering And Sciences



Gyan Ganga College of Technology Vol. 5, Special Issue 3, November 2016

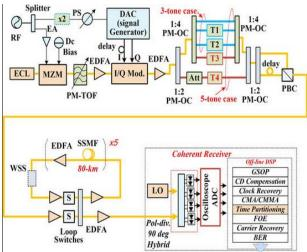


Fig 2: 110 GBaud QPSK signal generation, transmisson and coherent detection system.

At the coherent receiver, full baand coherent detection is realized by one free-running CW LO working at central frequency of the comb, and it is simpler compared with the typicalOTDM receiver.

### **III. ADVANCED DSP**

As we mentioned above, the high SE and high baud rate signal processing requires an advanced DSP. In this section we present the recent progress in DSPs in digital coherent system. Fig.3 shows the typical digital coherent receiver with a DSP for signal equalization and recovery

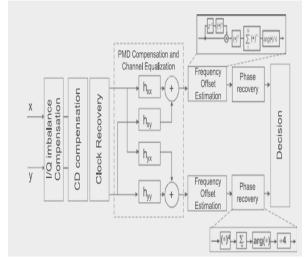


Fig.3: Typical digital signal processing at-the receiver side for coherent optical communication.

Figure 4 shows the simulation Result of 32Gbaud signals (QPSK 8QAM and 16qam) after 1000km transmission In addition, pre-compensation or pre-equalizations based with basic DSP sub-units. Based on the DPS sub-units, we on the DSP at the transmitter side (Tx) further improves observe the constellation recovery process after all these the system performances.

algorithms. the aforementioned In simulation demonstration the QPSK signals are processed based on CM A equalization, while 8QAM and 16QAM are based on CMMA and DD-LMS. For FOE and phase recovery QPSK signal is processed by 4<sup>th</sup> power Viterbi-Viterbi algorithm, while 8QAM and 16QAM are processed by frequency-domain FOE and BPS method.

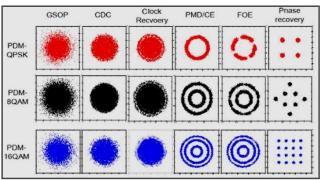


Fig4: The constellation of different signals after 1000-km transmission with DSP

Recently, Non linear compensation (NLC) by using DSPs has become an attractive research topic, especially for long -haul high speed coherent transmission system. The digital backward propagation (DBP) method has been theoretically and experimentally investigated by using an improved NLSE for single channel PDM systems in previous works. it has demonstrated that DBP, based on the split-step fourier method (SSFM), is an effective way to compensate for the nonlinear effect, such as self-phase modulation(SPM), Cross-phase modulation and Four-wave mixing (FWM)

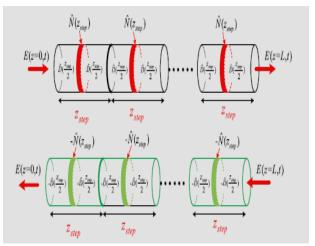


Fig5: The principle of the fiber nonlinear compensation based on digital backward propagation (DBP) method.

International Journal of Advanced Research in Computer and Communication Engineering



### SITES

Smart And Innovative Technologies In Engineering And Sciences



Gyan Ganga College of Technology Vol. 5, Special Issue 3, November 2016

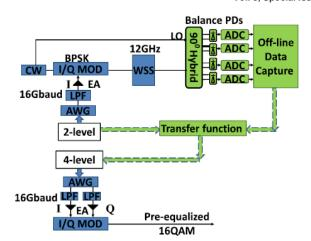


Fig6: The principle of pre- equalization.

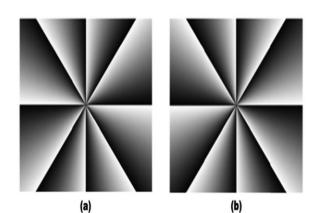
### **IV. SPATIAL DIVISION MULTIPLEXING (SDM)** MULTIPLEXING

The rapidly increasing data traffic nowadays has aroused urgent demand for higher spectrum efficiency and higher capacity in optical communication systems. To further improve the system capacity, researches have proposed approaches concerning multilevel modulation formats and various multiplexing techniques. Expect for those who widely use multiplexing techniques, including WDM, PDM, TDM and other SDM methods, such as MDM, multi core fiber multiplexing and Laguerr-Gaussian (LG) beam carrying OAM modes, are also considered as promising solutions. To further improve the capacity and spectral efficiency.

The property of OAM carried by a LG beam was studied by allen and then introduced to free-space optical communication (FSO). Since OAM has an infinite number of orthogonal eigenstates. it can be utilized as an additional degree of freedom (DOF) for modulation or multiplexing . OAM multiplexing provides improved system capacity and spectral efficiency of optical system.

The LG beam carrying OAM mode features a helical face front, which can be described by an azimuthal phase term  $exp(il\phi)$ . The value 1 is known as the topological charge which stands for different orthogonal eigenstates corresponding to different modes and  $\phi$  is the azimuthal phase. OAM is lh per photon where l must be an integer( $l=0,\pm1,\pm2..$ ). By employing reflective spatial light modulator (SLM) with pre-calculated hologram Pattern, the signal can be converted onto a specific OAM mode to realize multiplexing or be converted back to the fundamental Beam(l=0) Gaussian realize to demultiplexing . we use hologram pattern shown in fig 7(a) and (b) to generate and demultiplex the two OAM modes. It is worth noting that the mirror image relation ship was introduced by reflection results in the apposite A 1\_2 COTDS experiment was carried out to demonstrate signs between the charge applied to SLM and charge of 10 G bit/ s BPSK transmission and dispersion OAM actually converted.

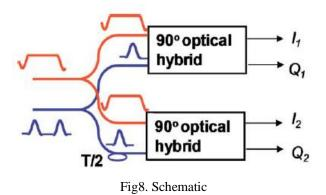
Due to the physical limits, i.e., the limitation of input optical power and the resulting OSNR reduction, fiber nonlinearities, Shannon limit and the bandwidth limit of the amplifiers, it is believed that the maximum capacity will be saturated at around 100Tbit/s. In order to further improve the capacity, SDM based on multi-core fibers (MCFs) is believed to be a promising technique for overcoming such limits in SMF. 305-Tb/s transmission over 10.1Kmusing a 19-core SDM Fiber based on 100-WDM PDM-OPSK Signals was demonstrated.



**Fig7:** SLM hologram pattern with charge of (a) + 8 and (b)-8

#### V. HIGH-SYMBOL-RATE COHERENT SYSTEMS

Looking ahead of the landscape for DSP-based coherent optical communication, one of the possible bottlenecks for realizing future high-symbol-rate transmission systems is the ADC technology. Coherent optical time-domain sampling (COTDS) can be a potential solution, as it can be used to demultiplex the waveform into tributaries slow enough for electronic ADC. from one symbol are demultiplexed into two data streams at half the symbol rate.



compensation. The setup is shown in Fig.9.

International Journal of Advanced Research in Computer and Communication Engineering

### SITES



Gyan Ganga College of Technology Vol. 5, Special Issue 3, November 2016

L

A 10 Gbit/ s BPSK signal after 220 km standard single- multi-level multiplexing Technologies can greatly increase mode fiber (SSMF) [D=17 ps/ \_km nm\_] transmission was the capacity. coherently detected by using COTDS, and the dispersion electronically compensated. For was dispersion compensation, a sampling rate of 20 Gsamples/ s is required for 10 Gbit/ s signal. In this experiment, the [1] sampling rate ADC was set at 10 Gsamples/ s, and two COTDS pulse trains with repetition rate of 10 GHz were used as LOs to perform parallel optical sampling.

Orthogonal Polarization 10 GHz CLK polarization FAN 90° Delay optical 10-Gb/s BPSK hybrid MZN laser1 220-km SSMI Polarization 10-Gb/s data splitter

Fig9. Experimental setup for COTDS

The wavelengths of the transmitter and the LO laser were 1550 nm, and their frequency difference was tuned to be as small as possible. An electro absorption modulator was modulated by a 10 GHz clock at a proper bias point to achieve a pulse train with a pulse width around 20 ps. The pulse train was then divided into two by a 50 ps relative [8] delay.

Polarization manipulations were used so that only one  $90^{\circ}$  [9] optical hybrid is required, and the two orthogonal LO pulse trains beat with the received signal independently. The outputs of the hybrid were separated by two [10] polarization splitters and then detected by four detectors with a 12 GHz bandwidth. A real-time digital oscilloscope was used as ADC and sampled at 10 Gsamples/ s. The signal power launched into SSMF was 0 dBm, and the EDFAs had noise figures around 5 dB. The total LO power was set to be -2.6 dBm.

### VI. CONCLUSIONS

We have reviewed the recent progress on high-speed optical transmission with coherent detection based on DSPs. The trend for bit rate per channel is form 100G to 400G and even higher. 100G per channel is widely deployed, and 400G for 1T is a hot research topic. Using advanced DSPs can greatly improve the signal performance and spectral efficiency, and reduce that time consumption for signal procession. Using multi-core and

### REFERENCES

- J. Yu, J. Zhang, Z. Dong, Z. Jia, H.-C. Chien, Y. Cai, X. Xiao, X. Li, Transmission of 8 x 480-Gb/s super-Nyquist-filtering 9-QAMlike signal at 100 GHz-grid over 5000-km SMF-28 and twenty-five 100 GHz-grid ROADMs, Opt. Express 21 (2013) 15686-15691.
- [2] J. Zhang, H. Chien, Z. Dong, J. Xiao, Transmission of 480-Gb/s Dual-carrier PM- 8QAM over 2550km SMF-28 Using Adaptive Pre-equalization, in: OFC, 2014, paper Th4F.6.
- [3] J. Zhang, J. Yu, N. Chi, Generation and transmission of 512-Gb/s quad-carrier digital super-Nyquist spectral shaped signal, Opt. Express 21 (2013) 31212-31217.
- [4] H.-C. Chien, J. Yu, Z. Jia, Z. Dong, X. Xiao, 512-Gb/s quad-carrier PM-QPSK transmission over 2400-km SMF-28 subject to narrowing 100-GHz optical bandwidth, in: Proceedings of the ECOC 2012, paper Th.2.C.4.
- [5] J. Cai, H. Zhang, H.G. Batshon, M. Mazurczyk, O. Sinkin, Y. Sun, A. Pilipetskii, D. Foursa, Transmission over 9,100 km with a capacity of 49.3 Tb/s using variable spectral efficiency 16 QAM based coded modulation, in: Proceedings of the OFC, 2014, Postdeadline Papers, paper Th5B.4.
- [6] K. Kikuchi, K. Igarashi, Y. Mori, and C. Zhang, "Demodulation of 320-Gbits/ s optical quadrature phase-shift keying signal with digital coherent receiver having time-division demultiplexing function," in Optical Fiber Communication Conference and Exposition and The National Fiber Optic Engineers Conference, OSA Technical Digest (CD) (Optical Society of America, 2008), paper OTuO4.

Kim, C. Kim, and G. Li, "Requirements for the sampling source in coherent linear sampling," Opt. Express 12, 2723–2730 (2004).

- X. Chen, I. Kim, G. Li, H. Zhang, and B. Zhou, "Coherent [7] detection using optical time-domain sampling," in Optical Fiber Communication Conference and Exposition and The National Fiber Optic Engineers Conference, OSA Technical Digest (CD) (Optical Society of America, 2008), paper JThA62.
- X. Zhou, L.E. Nelson, P. Magill, B. Zhu, and D.W. Peckham, 8 x 450-Gb/s, 50-GHz-spaced, PDM-32QAM transmission over 400 km and one 50GHz-grid ROADM, in: Proceedings of the OFC, 2011, paper PDPB3.
- D. McGhan, C. Laperle, A. Savchenko, C. Li, G. Mak, M. O'Sullivan, 5120 km RZ-DPSK transmission over G652 fiber at 10 Gb/s with no optical dispersion compensation, in: Proceedings of the OFC, 2005, PDP27.
- T. Sugihara, T. Kobayashi, Y. Konishi, S. Hirano, K. Tsutsumi, K. Yamagishi, T. Ichikawa, S. Inoue, K. Kubo, Y. Takahashi, K. Goto, T. Fujimori, K. Uto, T. Yoshida, K. Sawada, S. Kametani, H. Bessho, T. Inoue, K. Koguchi, K. Shimizu, T. Mi-zuochi, 43 Gb/s DQPSK pre-equalization employing 6-bit, 43 GS/s DAC integrated LSI for cascaded ROADM filtering, in: Proceedings of the OFC, 2010, Paper PDPB6.



